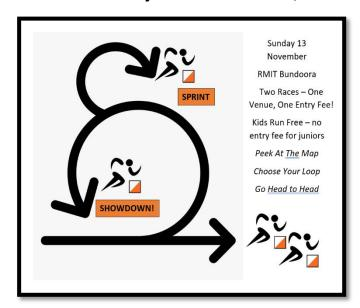
## SPRINT SHOWDOWN!!

## Sunday 13 November, RMIT Bundoora - two races, one entry



Location: RMIT Bundoora West Campus, McKimmies Road, Bundoora. Enter via Gate 2, and park in the Sports Centre car park.

Café, toilets, bag drop and drinking water at the Sports Centre.

Course Planner: Peter Hobbs. Event organised by Dandenong Ranges Orienteering Club.

Map Scale: 1:3000. Maps will be printed on sturdy but non waterproof A4 paper.

Queries: Debbie Dodd, <a href="mailto:droc@iinet.net.au">droc@iinet.net.au</a> or 0409135020

- ➤ Race 1 Classic Campus Sprint, starts at 1 min intervals. Start any time between 10am-11am
- > Take a Break the Sports Centre Café will be open, offering a range of hot/cold food and drinks
- Race 2 Sprint Showdown! Choose your loop, and race head to head with starts at 30 second intervals the action will be fast and furious! Start between 12.15pm and 12.45pm

Timing system: Sportident punching, with controls in Air mode – use your SIAC if you have one.

## **HOW TO ENTER**

Choose Course 1, 2, 3 or 4 – you will do the same course in both races. See next page for distances.

If you choose Course 1, 2 or 3, you need to select Option A or Option B for the second race; eg to run Course 2 (race 1) then Course 2b (race 2), choose "Course 2 + 2B". You will see these options in the dropdown list of classes in Eventor. If you choose Course 4, there is only one option for Race 2.

How Do I Know Which Option To Choose?

Take a sneak peek at a map snippet before you enter! A (very) small section of the map is shown. Fopr each option. These show the corresponding legs for Option A and Option B – its up to you whether to go for the "runner" choice or the "navigator" choice! You can view these in Eventor, or on the next page.

Entry Fee: \$15 for adults, covers both races in a single entry.

Kids Run Free – DROC encourages junior competition by offering free entry for anyone under 21 – but you still need to put in an entry.

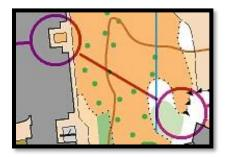
ONLINE ENTRY CLOSES WEDNESDAY 9 NOVEMBER. Limited on the day entry will be available, subject to map availability. Secure your map choice, and save queuing time, by entering online.

CLICK HERE TO ENTER.

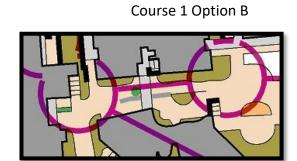
COURSE LENGTHS	RACE 1	RACE 2
Course 1	3.4 km (Long Hard)	2.9 km (Long Hard) – option A or B
Course 2	2.8 km (Medium Hard)	2.5 km (Medium Hard) – option A or B
Course 3	2.0 km (Short Hard)	1.9 km (Short Hard) – option A or B
Course 4	1.6 km (Moderate/Easy)	1.6 km (Moderate/Easy) – option A

## **CHOOSE YOUR LOOP – MAP PREVIEWS**

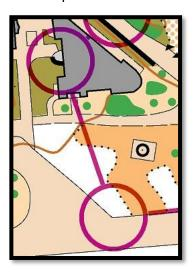
Course 1 Option A



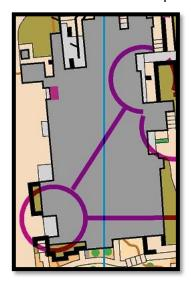
Leg 8-9



Course 2 Option A



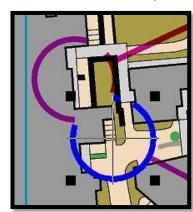
Leg 13-14



Course 3 Option A



Leg 8-9



How to choose a head to head partner – decide who to match race with, and coordinate your entry together. One person chooses Option A, the other chooses Option B, on the same course. On the day, simply go to the Start together and start at the same time. If you don't have a partner, we'll match you up on the day.

Course 2 Option B

Course 3 Option B