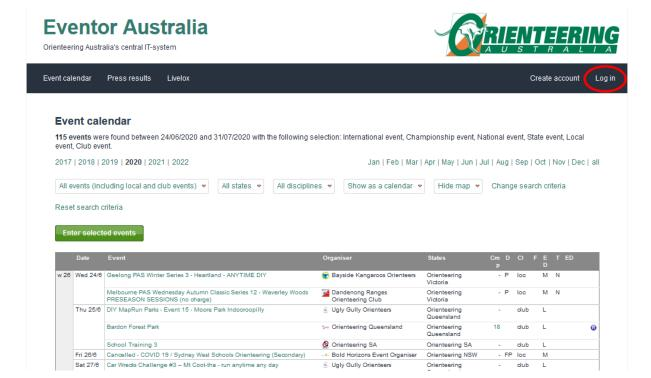
## **Newcomers**

- Open a browser on your smartphone, search for "Eventor", enter the following URL (<a href="https://eventor.orienteering.asn.au/Events">https://eventor.orienteering.asn.au/Events</a>) or scan the QR code for this URL from the Enter-On-Day notices.
- 2. Select "Log In":

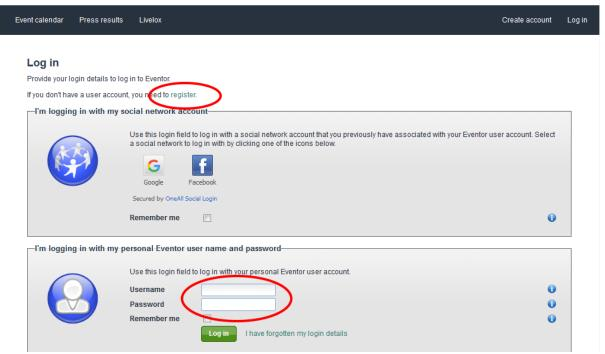


3. Click on the "register" keyword:

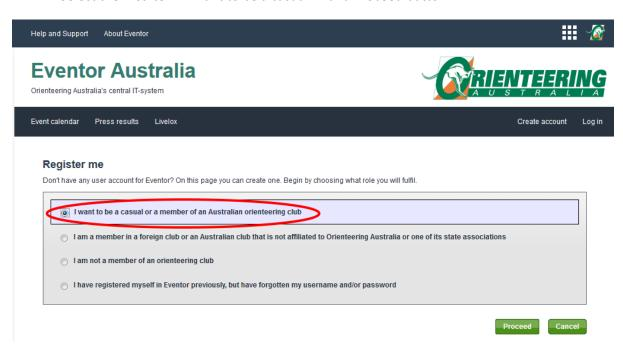
## **Eventor Australia**

rienteering Australia's central IT-system





4. Select the first item "I want to be a casual..." and Proceed button

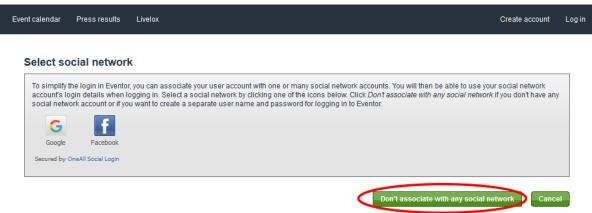


5. You can select a social network if you wish or select "Don't associate with any social network":

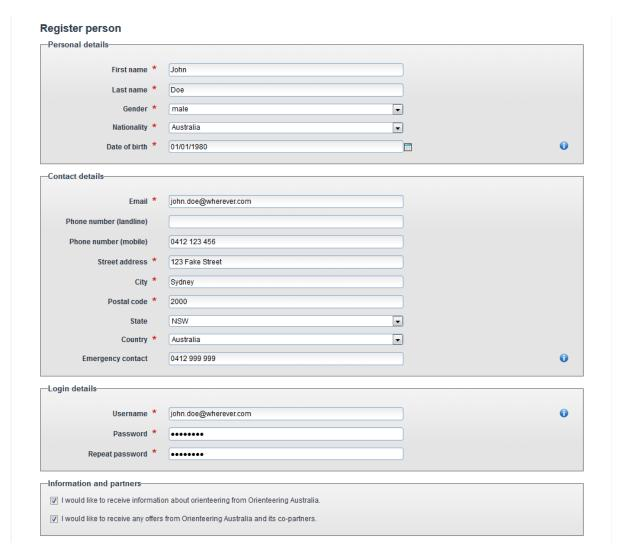


Orienteering Australia's central IT-systen





6. Fill in your details as requested. All items must be filled in; we require at least one Phone number (landline or mobile) for COVID contact-tracing purposes and an emergency contact number for safety reasons. For date of birth, only the year is significant you can enter 1/1/<year of birth> if you wish. Click "Next"

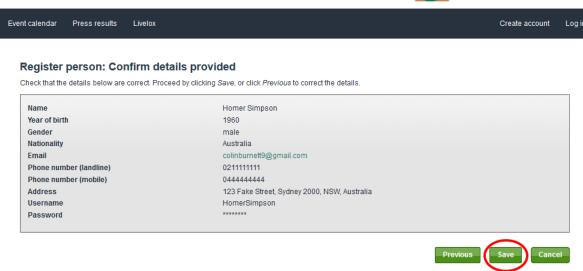


7. Check details and select "Save":

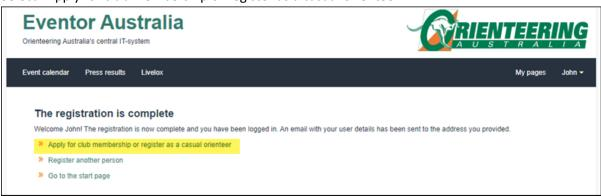
## **Eventor Australia**

Orienteering Australia's central IT-system





8. Select "Apply for club membership or register as a casual orienteer":



9. Select the year 2020, NSW as the State and "Casuals NSW" as the club, if you don't want to join an Orienteering Club. Otherwise select the club you wish to join:



You are now registered and can proceed to enter the event.