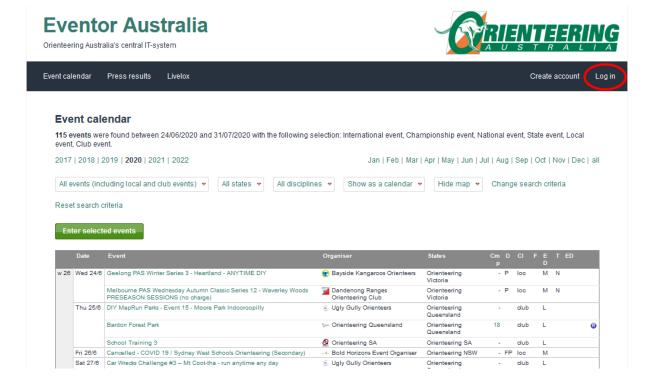
Event Entry

- Open a browser on your smartphone, search for "Eventor", enter the following URL
 (https://eventor.orienteering.asn.au/Events) or scan the QR code for this URL from the Enter-On-Day notices.
- 2. Select "Log In":

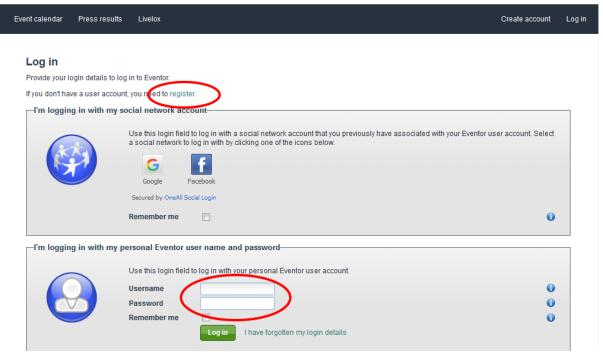


3. Enter your credentials:

Eventor Australia

rienteering Australia's central IT-system





4. Now on the Event Calendar, scroll down to today's date and select the square box on the right beside this event. Scroll to the bottom and select "Enter selected events":

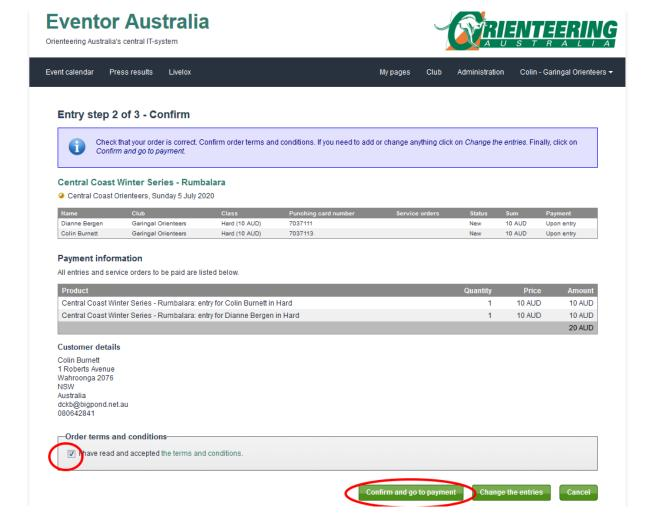


5. For the Class field, select the course you would like to run in today. If you are attending the event but not competing, we are still required to record this so please select "Spectator" here. Finally if you are a member of a group and not the group leader, select "GrpMbr"

If you have an SI stick, enter the number if it isn't here already. If you are hiring a stick, select the "Si Stick" service.

Read and check the "General Risk Warning" and select "Save":

6. Check details are correct, Check that you have accepted the terms and conditions, and "Confirm and go to payment":



7. Pay by Poli, PayPal or Credit Card by following the prompts here.